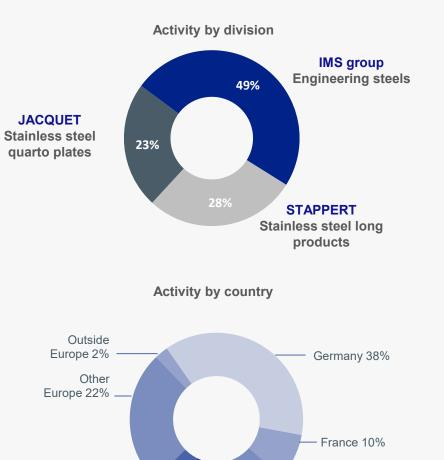




#### 

111 distribution centers – 24 countries

### A European leader in the distribution of special metals —



Spain 7%

7%

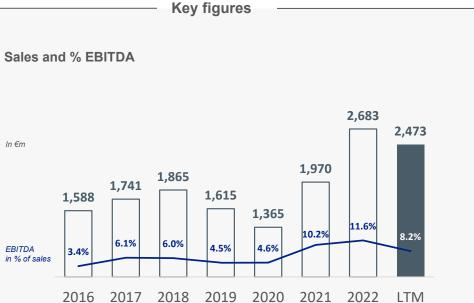
North America

#### Key figures – June 30th, 2023

The Netherlands 7%

Italy 7%





### Balance sheet In Em Non-current assets (incl. goodwill €71m and real estate €107m) 1,970 10.2% 11.6% 8.2% Net operating WCR (of which inventories €741m) 10.2% 11.6% 8.2% Net debt

Net income (Group share) and net dividend per share



**Operating cash flow and CAPEX** 

Right-of-use



76

Provisions,

94

80

provisions for employee

Lease obligations

benefit obligations & others



Inzersdorf, Austria (commissioned in 2023)





**Environmental responsibility** 

Governance: operational CSR (Corporate Social Responsibility) committee

Carbon footprint\*: the energy consumption of the Group's distribution centers accounts for 1.2% of the total emissions



**Distribution centers** 

Transport

#### Promotion of renewable energy / solar panels

> 8,000 sgm commissioned between 2018 and 2022

± 10,000 sqm planed in 2023

#### **Recycling and circular economy**

Transport 3.7%

75% of Group's steel supplies come from recycled steels (manufacturing process with electricity) Systematic recovery and recycling of metal scraps and consumables

\*Data as of December 31 2022

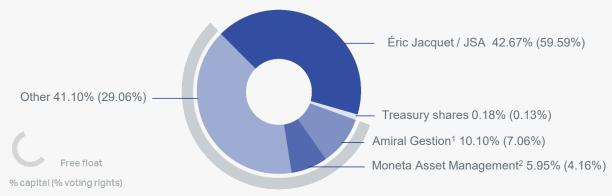






Shareholder structure

Éric Jacquet and JSA (which is controlled by Éric Jacquet) held 42.67% of the share capital and 59.59% of the voting rights in the Company.



<sup>1</sup>Information dated January 19, 2023. As of June 30, 2023, JACQUET METALS SA has not received any additional information. <sup>2</sup>Information dated June 05, 2023. As of June 30, 2023, JACQUET METALS SA has not received any additional information.

#### Share price of JACQUET METALS (JCQ)



		<b>30.06.23</b> 6 months
Number of shares at end of the period	shares	22,707,209
Market capitalization at end of period	€k	431,437
High	€	20.05
Low	€	16.84
Price at end of period	€	19.00
Average daily trading volume	shares	15,178
Average daily traded capital	€	276,231